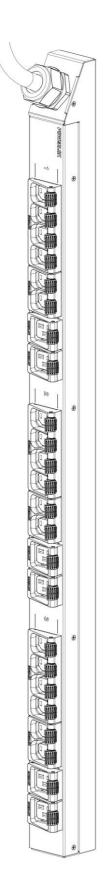
GREAT LAKES RACK PDU SPECIFICATION



Specific Configurations									
COLOR	CARBON		RED		WHITE		BLUE		
WHIP LENGTH	6 FT	10 FT	6 FT	10 FT	6 FT	10 FT	6 FT	10 FT	
BASIC MODEL	GL8725B-06C	GL8725B-10C	GL8725B-06R	GL8725B-10R	GL8725B-06W	GL8725B-10W	GL8725B-06B	GL8725B-10B	
DESCRIPTION	RACK PDU, 36", 20A 240/415V WYE 3PH, 21-C19, IEC 309 (IP44), CORDLOK								
MONITOIRING	NONE								
SWITCHING	NONE								
POWER	20A 240/415V WYE 3PH (11.5 kW)								
PLUG TYPE	IEC 309 (IP44)								
UNIT LENGTH	36 INCHES								
RECEPTACLES	21-C19								
CORDLOK	YES								

Universal Specification			
Over Current Protection	None		
Power Whip	See PDU Ratings Table - page 2		
Heavy Steel - Powder Coat Color	Per PowerLok specific configuration for color		
Rack PDU Type	Vertical Rack-mount		
Toolless Mounting: Center Spacing	24.50"		
Manufactured in the USA	Yes		
Product Warranty	3-year from date of shipment, repair or replace.		
Certification/Agency Approvals	TUV Certified to UL/CSA 60950-1 with NOM Addendum for Mexico, FCC Part 15 Class A conformance, RoHS compliant		
Operating Environment	0-60C (32-149F), 5-95% relative humidity, 0-10,000ft (0-3000 meters) elevation.		
Storage Environment	-25-65C (-13-149F), 5-95% relative humidity, 0-10,000ft (0-3000 meters) elevation.		
Chassis Dimensions (LxWxD)	36"L x 2.18"W x 2.0"D		
Package Dimensions (LxWxD) 49.0"L x 22.0"W x 4.8"D (3&4-Pack), 49.0"L x 11.0"W x 4.8"D (1&2-Pack)			
Pallet Dimensions (LxWxD)	49"L x 44"W x 5.0"D		
Rack PDU Weight	11.3 lbs.		
Packaged Weight (each)	13.3 lbs.		

MADE AND ROBOTICALLY SOLDERED IN THE

GREAT LAKES

*PRIOR TO MANUFACTURING, BUILD MODELS
REQUIRE CUSTOMER SIGN-OFF: BY SIGNING,
CUSTOMER AGREES THAT THIS ORDER IS NONCANCELABLE AND NON-RETURNABLE.

*UNLESS OTHERWISE
SPECIFIED, ALL
DIMENSIONS ARE IN MM
AND TOLERANCES ARE:

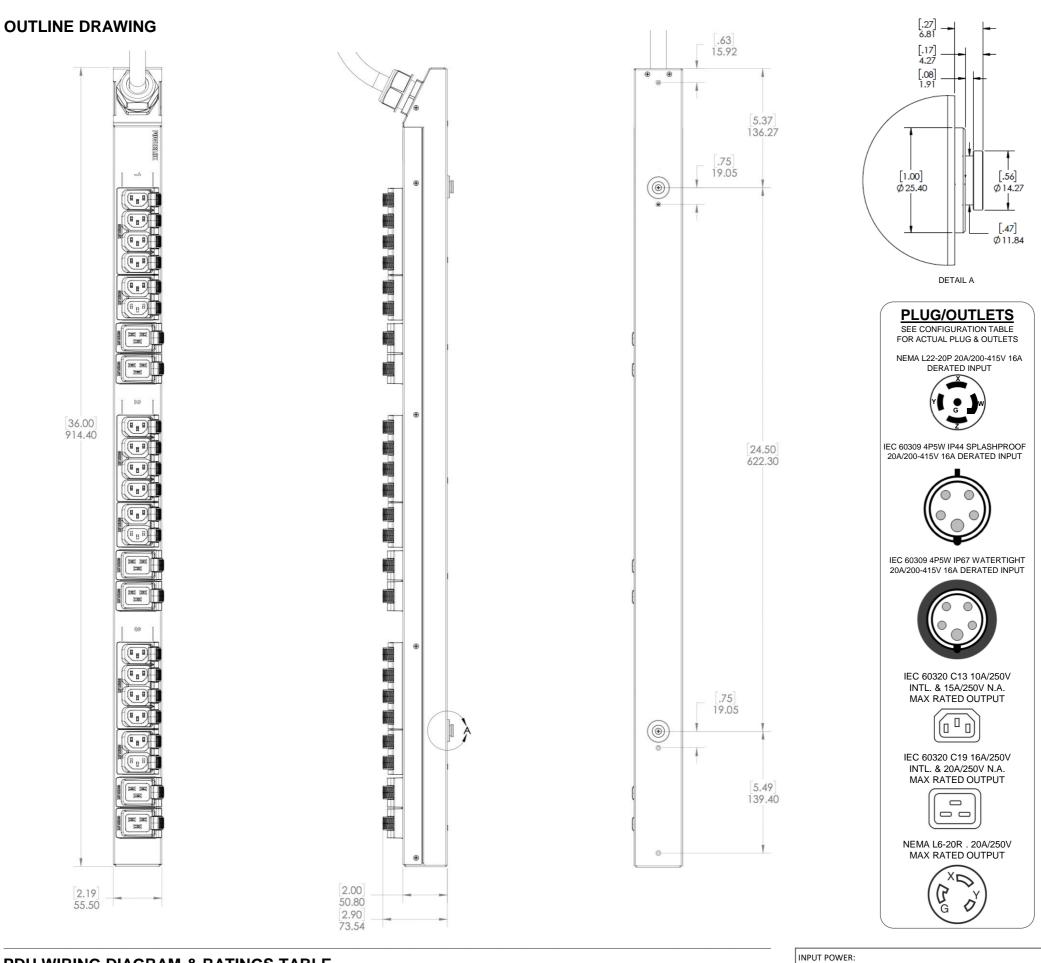
X = +/- 0.5
X = +/- 0.5
X = +/- 0.25
XX = +/- 0.13
X* = +/- 0.5*

DRAWING NUMBER:
SP-GL8725

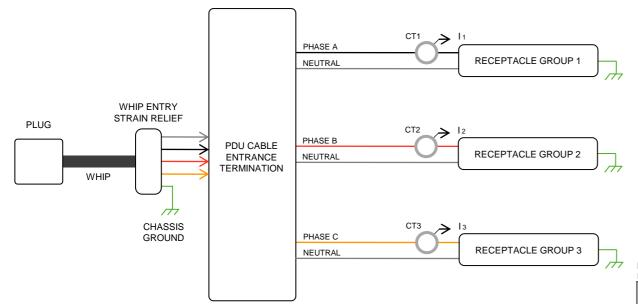
SP-GL8725

SP-GL8725

THIS SPECIFICATION AND ITS CONTENTS ARE THE PROPERTY OF GREAT LAKES DATA RACKS AND CABINETS AND SHALL NOT BE COPIED OR REPRODUCED FOR ANY PURPOSES OTHER THAN APPLICATION OF PRODUCT MANUFACTURED BY GREAT LAKES. THIS DRAWING IS SUBJECT TO CHANGE WITHOUT NOTICE.



PDU WIRING DIAGRAM & RATINGS TABLE



INPUT POWER:		
WHIP TYPE	12GA 5-WIRE SOOW	
VOLTAGE	240/415V WYE 3PH	
FREQUENCY	50/60 HZ	
RATED AMPS	20A	
MAX CONT. AMPS	16A	
OUTPUT POWER:		
GROUP 1	PH A-N, 16A MAX CONT.	
GROUP 2	PH B-N, 16A MAX CONT.	
GROUP 3	PH C-N, 16A MAX CONT.	

MADE AND ROBOTICALLY SOLDERED IN THE

GREAT LAKES

DATE:	UNLESS OTHERWISE SPECIFIED, ALL	Great Lakes Data Racks and Cabinets		
*PRIOR TO MANUFACTURING, BUILD MODELS REQUIRE CUSTOMER SIGN-OFF. BY SIGNING,		TITLE: RACK PDU SPECIFICATION		
	.X = +/- 0.25 .XX = +/- 0.13 X° = +/- 0.5°	DRAWING NUMBER: SP-GL8725	SHEET: 2 OF 2	
	BUILD MODELS	BUILD MODELS F. BY SIGNING, 5 ORDER IS NON- INABLE. UNLESS OTHERWISE SPECIFIED, ALL DIMENSIONS ARE IN MM AND TOLERANCES ARE: X = +/- 0.5 X = +/- 0.5 X = +/- 0.25 XX = +/- 0.13	UNLESS OTHERWISE SPECIFIED, ALL DIMENSIONS ARE IN MM AND TOLERANCES ARE: F. BY SIGNING, GORDER IS NON- INABLE. UNLESS OTHERWISE SPECIFIED, ALL DIMENSIONS ARE IN MM AND TOLERANCES ARE: RACK PDU SPECIFICATI RACK PDU SPECIFICATI DRAWING NUMBER:	

THIS SPECIFICATION AND ITS CONTENTS ARE THE PROPERTY OF GREAT LAKES DATA RACKS AND CABINETS AND SHALL NOT BE COPIED OR REPRODUCED FOR ANY PURPOSES OTHER THAN APPLICATION OF PRODUCT MANUFACTURED BY GREAT LAKES. THIS DRAWING IS SUBJECT TO CHANGE WITHOUT NOTICE.